

REBUILDING THE SWIM PLATFORM HYDRAULIC LIFT PLATFORM BRACKET

WITH SWIM PLATFORM REMOVED FROM THE BOAT


THIS CAN BE DONE WITHOUT REMOVING THE TRANSOM BRACKETS FROM THE TRANSOM PUT THE LIFT ABOUT 1/2 WAY DOWN OR THE ARMS AT ABOUT 90 deg. FROM THE TRANSOM THE PARTS ARE LISTED WITH OUR PART NUMBERS FOR EASE OF ORDERING



REMOVE THE 2 ea 1/4-20x2 1/2 INCH BOLTS AND NUTS CLEAN THE PAINT OFF THE 10-025 CYLINDER TO POWER ARM PIN. DO NOT REMOVE THE PIN AT THIS TIME.




REMOVE THE 4ea FS442 3/4-10 NYLOCK NUTS AND THE FS334 3/4 INCH FLAT WASHERS FROM THE 10-010 PINS. THERE IS A N AND WASHER ON BOTH ENDS OF THIS PIN. DO NOT RE MOVE PIN AT THIS TIME.



Page 2

SUPPORT THE END OF THE PLATFORM BRACKET AND REMOVE THE UPPER ARMS




WITH BOTH UPPER ARMS REMOVED, ROTATE THE PLATFORM BRACKET DOWN.



Page 3

WITH A SLIGHT UPWARD LIFTING OF THE PLATFORM BRACKET, REMOVE THE 10-025 PIN AND THE 2ea FS303 NYLON WASHERS LET THE END OF THE PLATFORM BRACKET REST ON THE GROUND.




SUPPORT THE 10-039 3" BRAVO CYLINDER TO PROTECT THE ROD WITH THE PLATFORM BRACKET RESTING ON THE GROUND,

REMOVE THE FS583 COTTER PINS AND THE 10-092 FLAT WASHERS

CLEAN THE PAINT OFF THE END OF THE 10-020 LOWER POWER ARM PIN AND SLIDE IT THREW CAREFULLY, THE LOWER POWI ARMS WILL SWING DOWN.

NOTE; YOU MAY HAVE TO JACK THE TRANSOM BRACKET OPEN SLIGHTLY TO REMOVE THE ARMS



Page 5

REMOVE THE FS583 COTTER PINS AND THE 10-094 WASHERS FROM THE 10-016 ADJUSTER ROD.


REMOVE THE FS443 1" NUT AND THE FS334 LOCK WASHER ON THE ADJUSTER ROD

REMOVE THE 2ea FS139 1/2-13x1" BOLTS FROM THE 10-011 SLIDE PIN


REMOVE THE 10-010 PIN AND PVC SPACERS FROM PLATFORM BRACKET

WITH A JACK, SPREAD THE PLATFORM BRACKET OPEN SLIGHTLY TO GET THE 10-011 SLIDE PIN OUT ROTATE THE THREADED ROD BACK WITH THE POWER ARMS


WITH A JACK, SPREAD THE PLATFORM BRACKET OPEN SLIGHTLY TO GET THE ARM ASSEMBLY OUT



CAREFULLY ROTATE AND LIFT THE ARM ASSEMBLY OUT OF THE PLATFORM BRACKET



10-003 BRASS BUSHINGS ARE 1.25" ID AND 1.5" OD QTY 12 PER LIFT 10-021 BRASS BUSHINGS ARE 1" ID AND 1.5" OD QTY 20 PER LIFT



Page 7

TO REASSEMBLE REVERSE ABOVE PROCEDURES USE ANTI-SEIZE LUBRICANT ON ALL THREADED PARTS

